Co-production of light and heavy r-process elements via fission deposition

NICOLE VASSH,¹ MATTHEW R. MUMPOWER,^{2,3} GAIL C. MCLAUGHLIN,⁴ TREVOR M. SPROUSE,¹ AND REBECCA SURMAN^{1,3}

¹ University of Notre Dame, Notre Dame, Indiana 46556, USA
² Theoretical Division, Los Alamos National Lab, Los Alamos, NM, 87545, USA
³ Joint Institute for Nuclear Astrophysics - Center for the Evolution of the Elements, USA
⁴ North Carolina State University, Raleigh, NC 27695, USA

Submitted to ApJ

ABSTRACT

We apply for the first time fission yields determined across the chart of nuclides from the macroscopicmicroscopic theory of the Finite Range Liquid Drop Model (FRLDM) to simulations of rapid neutron capture (r-process) nucleosynthesis. With the fission rates and yields derived within the same theoretical framework utilized for other relevant nuclear data, our results are the most consistent r-process calculations applying macroscopic-microscopic nuclear theory to date. The yields from this model are wide for nuclei with extreme neutron excess. We show that these wide distributions of neutron-rich nuclei, and particularly the asymmetric yields for key species which fission at late times in the r process, can contribute significantly to the abundances of the lighter heavy elements, specifically the light precious metals palladium and silver. Since these asymmetric yields correspondingly also deposit into the lanthanide region, we consider the possible evidence for co-production by comparing our nucleosynthesis results directly with the trends in the elemental ratios of metal-poor stars rich in r-process material. We show that for r-process enhanced stars palladium over europium and silver over europium display mostly flat trends suggestive of co-production and compare to the lanthanum over europium trend which is often used to justify robustness arguments in the lanthanide region. We find that such robustness arguments may be extendable down to palladium and heavier and demonstrate that fission deposition is a mechanism by which such a universality or robustness can be achieved.

Keywords: Processes: nucleosynthesis — stars: abundances

1. INTRODUCTION

An understanding of the observed solar abundances for elements heavier than iron requires the disentangling of contributions from several astrophysical processes. After subtracting off nuclei on the proton-rich side of stability as well as contributions from the slow neutron capture process (s process), one is left with what is often taken to be the contribution from the rapid neutron capture process, that is the r-process residuals. However such abundances are not necessarily representative of solely r-process nucleosynthetic outcomes as all other potential astrophysical contributions are hidden within these residuals.

Corresponding author: Nicole Vassh nvassh@nd.edu

In order to accommodate the solar r-process residuals of both the lighter heavy elements (between the first and second r-process peaks at $A \sim 80$ and $A \sim 130$ respectively) as well as those of the heavier nuclei such as platinum and uranium several astrophysical processes are likely needed (e.g. Thielemann et al. (2011)). Since nature offers many possible ways to synthesize the lighter heavy elements, the story of how such elements came to populate the cosmos is likely to be rich and complex. For instance, electron capture supernovae are among the possibility sites of interest (Wanajo et al. 2011) and, depending on the progenitor, some core-collapse supernova simulations have suggested synthesis up to silver to be possible (e.g. Arcones & Montes (2011); Bliss et al. (2017)). Additionally the νp process can proceed up to $A \sim 100$ in some conditions (e.g. Thielemann et al. (2010)). An intermediate neutron capture process (*i* process) taking place in rapidly accreting white dwarfs (e.g. Côté et al. (2018a); Denissenkov et al. (2018)) or in neutrino dominated explosions enhanced by magnetic fields (Nishimura et al. 2017) is another possible source.

The electromagnetic counterpart to the neutron star merger event GW170817 has suggested that such events also contribute to lighter heavy elements since observations saw an early 'blue' kilonova component as well as a late 'red' kilonova associated with high opacity lanthanide elements (e.g. Cowperthwaite et al. (2017); Abbott et al. (2017); Villar et al. (2017)). This could be explained via separate contributions by a 'weak' r process, which terminates at or before the production of second peak nuclei, and a 'strong' or 'main' r process which populates past the second peak elements into the lanthanide region and beyond (Metzger et al. 2010; Kasen et al. 2017; Rosswog et al. 2018; Even et al. 2019). Such a result could be achieved by a two component merger model consisting of very neutron-rich dynamical ejecta to produce the main r process as well as a later accretion disk wind can fill in the lighter heavy elements (Côté et al. 2018b; Miller et al. 2019). It should be noted that some simulations show that dynamical ejecta can alone produce lighter heavy elements along with a strong rprocess via having a fraction of their ejecta mass undergo solely a weak r process (e.g. Radice et al. (2018)).

To help disentangle the possible contributions of various nucleosynthesis sites in our galaxy, metal-poor stars which are enriched in r-process elements such as europium can provide crucial insights. Since such stars are either old or born in pristine environments, they are thought to probe one to few r-process events and therefore can provide a less convoluted picture of the details of the astrophysical r process than can be understood from solar abundances. An intriguing feature that emerges when comparing the relative abundances of metal-poor, r-rich stars is the so called universality of the pattern for elements with $Z \ge 56$ which includes the lanthanide elements (Sneden et al. 2008). The stability of the abundance patterns from star to star is often also pointed to as a argument for the r process to be robust, that is, to always produce the similar elemental ratios. Why such a universality is found in nature when nucleosynthetic outcomes from various astrophysical simulations show dependences on simulation conditions such as progenitor mass remains unknown. One suggestion for a mechanism by which universality can be achieved is via a fission cycling r process where final abundances are largely set by the fission fragment distributions of neutron-rich nuclei (Beun et al. 2008; Goriely et al. 2011; Korobkin et al. 2012; Goriely 2015; Mendoza-Temis et al. 2015).

In this work we revisit the question of universality with the discussion extended to consider a subset of the lighter heavy elements: the light precious metals ruthenium (Ru), rhodium (Rh), palladium (Pd) and silver (Ag). These elements have previously been argued to be dominantly synthesized by a light element primary process (LEPP) (e.g. Montes et al. (2007a,b); Travaglio et al. (2004)). For instance Montes et al. (2007a) used trends in the elemental ratios observed in metal-poor stars of [X/Eu], where X was various lighter heavy elements such as silver and Eu is europium, to explore the conditions consistent with a LEPP which ranged from s-process to r-process type neutron densities (in which case the LEPP is essentially equivalent to a weak r process). Following this a larger observational data set for metal-poor stars also reported trends in palladium and silver over europium which indicate that these light precious metals can be synthesized independently from a main r process (Hansen et al. 2012). In this work we focus on observations of the subset of metal-poor stars which show enhanced abundances of main r-process elements in order to consider whether a robust r process, as can be produced in merger dynamical ejecta, can contribute to the light precious metals via a previously unexplored mechanism: late-time fission deposition.

Examining the effects of fission in astrophysical environments requires knowledge of fission properties for hundreds of nuclei on the neutron-rich side of stability, about which little is experimentally known. Such a lack of available nuclear data for neutron-rich nuclei is not only a problem encountered with fission but every reaction and decay channel which is involved in the r process. Thus dealing with the nuclear data uncertainties affecting predictions for the *r*-process outcome of astrophysical events is a key component in developing a deeper understanding of how the heavy elements observed in the galaxy came to be populated. Since presently r-process calculations must rely heavily on theoretical descriptions which can vary widely, an important aspect of reducing calculation uncertainties is to push towards consistent treatments of the theoretical data so that features seen in predicted abundances are not in fact an artifact of a mismatch between the properties of nuclei assumed for a given reaction channel, such as neutron capture, and the properties assumed for the same nuclei in the data applied for other channels, such as β -decay.

A piece of nuclear data of particular importance in a fission cycling r process is the fission fragment treatment (Goriely et al. 2013; Goriely 2015; Goriely & Martínez Pinedo 2015; Panov et al. 2008; Kodama & Takahashi 1975; Eichler et al. 2015, 2016). Phenomenological descriptions, such as ABLA (Gaimard & Schmidt 1991;

Kelic et al. 2009), Wahl (Wahl 2002), and GEF (Schmidt et al. 2016), are presently the standard in r-process calculations (Mendoza-Temis et al. 2015, 2016; Roberts et al. 2011; Goriely 2015; Goriely & Martínez Pinedo 2015; Vassh et al. 2019). Fission theories based on macroscopic-microscopic models or density functional theory have begun advancing into the neutron-rich regions but until recently no theoretical predictions were available across the broad range of neutron-rich nuclei accessed during a fission cycling r process. We investigate for the first time the astrophysical implications from applying the new FRLDM fission yields recently developed at Los Alamos National Laboratory (Mumpower et al. 2019), derived from the macroscopicmicroscopic approach, in neutron-rich merger ejecta. Thus since in this work we apply fission rates derived within the same theoretical framework as these yields, our results are the most consistent r-process calculations applying macroscopic-microscopic nuclear theory to date.

The paper is organized as follows: in Section 2 we provide a brief overview of the FRLDM fission yields and demonstrate the r-process impact of these fission yields in conditions which can be found in merger ejecta. In Section 3 we explore the implications of light heavy element contributions from fission in dynamical ejecta when a two-component merger model of dynamical plus accretion disk wind ejecta is considered. In Section 4 we investigate observational hints for the co-production of the light precious metals and heavier r-process nuclei, such as the lanthanides, by considering elemental ratios seen in metal-poor, r-process enhanced stars and compare to our nucleosynthetic yields. We conclude in Section 5.

2. FRLDM FISSION YIELDS IN MERGER EJECTA

In this work we use primary fission fragment yields from the FRLDM model, as detailed in Mumpower et al. (2019). These yields are generated assuming strongly damped nuclear dynamics which leads to the description of fission process via Brownian shape motion across nuclear potential-energy surfaces. We assume that the excitation energy of each fissioning system is just above the height of the largest fission barrier. We further assume in using the primary fragment yield that the prompt neutron emission associated with fission plays a minor role in the synthesis of elements. Both of these approximations have shown to be suitable for applications of r-process nucleosynthesis (Vassh et al. 2019).

We demonstrate the tendency for FRLDM yields to deposit a broad range of fission product species in Figure 1 by showing isotopes of plutonium of increasing

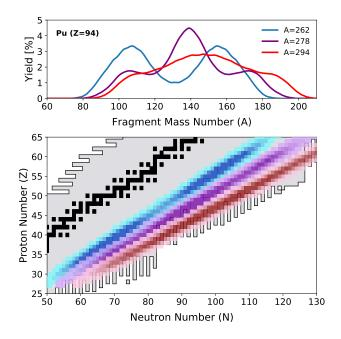


Figure 1. (Color online) The FRLDM fission yields for three neutron-rich isotopes in the plutonium isotopic chain shown as a function of fragment mass number (upper) as well as in the NZ plane (lower). Grey shows nuclei within the FRDM2012 dripline.

neutron-richness. With this yield model, the fission product mass numbers show the widest range for the most neutron-rich fissioning species past the N = 184shell closure, such as plutonium-294, which sees the production of $A \sim 110$ nuclei almost as likely as the $A \sim 150$ product nuclei near the symmetric peak. This heaviest isotope of plutonium in Fig. 1 demonstrates that the yields of very heavy neutron-rich nuclei can deposit daughter products outside the neutron dripline. When this occurs within an r-process calculation, we assume such a species emits neutrons instantaneously until reaching an isotope with a positive one-neutron separation energy. Such neutron-rich fission products can further contribute to the free neutrons available for capture via undergoing β -delayed neutron emission as discussed in Mendoza-Temis et al. (2015).

The yield trend of the FRLDM model when going from the most neutron-rich fissioning species to less neutronrich isotopes toward stability transitions from symmetric to asymmetric, as shown by plutonium-262 in Fig. 1. Such asymmetric yields give fission products more concentrated near $A \sim 110$ and $A \sim 155$ but still show broad deposition. Thus a non-negligible amount of fission deposition occurs at neutron numbers lower than the N = 82 shell closure for many neutron-rich isotopes of importance in the r process.

For investigating the nucleosynthesis impact of this yield model, we use the network Portable Routines for Integrated nucleoSynthesis Modeling (PRISM) developed jointly at the University of Notre Dame and Los Alamos National Laboratory (Mumpower et al. 2018; Vassh et al. 2019). PRISM permits a straightforward implementation of mass model-dependent nucleosynthesis rates due to its flexibility with nuclear data inputs. For the masses of neutron-rich nuclei, we apply the Finite Range Drop Model (FRDM2012). Where available we use experimental masses (Wang et al. 2017) as well as experimentally established half-lives and branching ratios from NUBASE (Audi et al. 2017). For theoretical α -decay rates we use the well-established Viola-Seaborg formula (Viola, Jr. & Seaborg 1966) where we apply a least-squares fit to NUBASE2016 half-life data that takes into account the reported experimental uncertainties when optimizing coefficients as in Vassh et al. (2019). We use neutron capture, β -decay, neutroninduced fission and β -delayed fission rates as in Kawano et al. (2008, 2016, 2017); Mumpower et al. (2016a, 2018); Möller et al. (2019); Vassh et al. (2019), with all rates determined from the same model masses as in Mumpower et al. (2015) and updated to be self-consistent with the fission barrier heights of a given model. Here we employ FRLDM fission barriers in order to be consistent with the FRLDM inputs used to determine the fission yields. For spontaneous fission we apply a parameterized prescription with a simple dependence on barrier height as in Karpov et al. (2012); Zagrebaev et al. (2011). Therefore with the same fission barriers used to determine the fission yields and rates of all fission reaction and decay channels, our calculations represent the most fully selfconsistent fission cycling r-process calculations applying macroscopic-microscopic theory to date.

The nucleosynthetic outcome in conditions which host fission depends strongly on the fission yields. With the nuclear inputs fixed, variances in r-process abundances arise solely from the range in astrophysical trajectories predicted by simulations. Here we examine simulation trajectories from a 1.2–1.4 M_{\odot} neutron star merger (Rosswog et al. 2013), all of which represent very neutron-rich ($Y_e \leq 0.05$) dynamical ejecta, and refer to them by their original number labeling (1-30) in order to permit direct comparisons with our results. Figure 2 shows the results using FRLDM yields given two distinct tracers: one a 'cold' tidal tail ejecta mass element (trajectory 1) and one a 'hot' dynamical condition (trajectory 22) which has experienced more shock heating than the tail. Here we take the reheating efficiency to be 10% and apply the term 'cold' to an astrophysical trajectory for which β -decay is the primary channel in com-

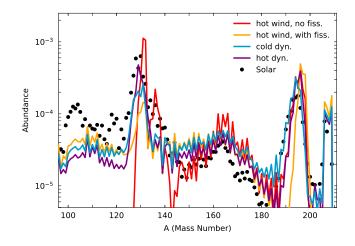


Figure 2. (Color online) A comparison of the *r*-process abundances using FRLDM fission yields in hot (purple) and cold (light blue) dynamical ejecta conditions. Here the cold case represents robust fission cycling conditions while the hot case does not show strong cycling behavior. We compare to conditions representative of a hot accretion disk wind which does not fission cycle at $Y_e = 0.2$ (red) as well as the same wind conditions at $Y_e = 0.15$ (orange) which will populate fissioning nuclei. Here we consider single trajectories rather than a mass weighted average to demonstrate the fission deposition influence in distinct conditions. The scaled solar data is that of Goriely (Goriely 1999; Arnould et al. 2007).

petition with neutron capture (rather than photodissociation) while the term 'hot' implies conditions which support an extended $(n,\gamma) \rightleftharpoons (\gamma,n)$ equilibrium. The cold case explored here represents robust fission cycling conditions while the hot case does not show strong cycling behavior.

In the cold conditions of traj. 1, the majority of material gets pushed out of the light precious metal region up to higher mass numbers eventually accessing the neutron-rich, heavy nuclei around $A \sim 295$ with very wide fission yields. Since the second peak is largely absent when fission cycling begins, and this yield model does not concentrate deposition near $A \sim 130$, the second r-process peak is underproduced in such conditions. In contrast, in the hot conditions of traj. 22, the equilibrium path maintains an abundance of nuclei at the N = 82 shell closure throughout the calculation. Such conditions never reach the nuclei with the widest yields and fission deposition is mostly concentrated near $A \sim 139$ as well as $A \sim 110, 155$. Given the variances seen for dynamical ejecta across merger simulations, it is difficult to say exactly how much cold versus hot conditions are present in the ejecta. Should the ejecta have a significant amount of cold material, this yield model predicts an underproduction of the second r-process peak,

which could suggest this abundance feature to be due to an *r*-process source other than dynamical ejecta. Although the hot and cold cases show pronounced differences in the second peak, with this yield model the light precious metals, as well as the lanthanides, are robustly produced in both types of conditions.

For comparison in Fig. 2 we also show results given the parameterized conditions of a low entropy accretion disk wind with $Y_e = 0.2$ (as considered in Orford et al. (2018)) which produces a main r process but does not synthesize fissioning nuclei. Such conditions robustly produce lanthanides but fail to also populate the light precious metals. Astrophysical sites which do not host fission only see co-production of the light precious metals and heavier r-process elements via having a distribution of conditions present which separately contribute to these regions and are therefore subject to potentially larger variances in the ratios of the light precious metals to heavier nuclei. We explore this point in Sections 3 and 4. We also demonstrate in Fig. 2 that the same hot accretion disk wind conditions are capable of populating the light precious metals with $Y_e = 0.15$. Therefore it is not solely very low Y_e (< 0.05) conditions, such as the dynamical ejecta considered here, which are capable of co-producing the light precious metals and lanthanides, rather all that is required is that fissioning nuclei participate during *r*-process nucleosynthesis.

To further quantify how fission deposition continuously evolves during the r process with the FRLDM yield model, we consider fission flow (rate multiplied by abundance) weighted values for the fission yield metrics introduced in Mumpower et al. (2019), normalized by the total fission flow at a given timestep. In Figure 3, we show the evolution of the symmetric factor, $S_{\rm f} = |A_{max} - A_{f/2}|$, where A_{max} is the mass number at the maximum of the fission yield and A_f is the mass number of the fissioning nucleus. Lower values of S_f indicate the fission yield distribution to be symmetric, with typical values for the asymmetric distributions of experimentally probed actinides being around $S_{\rm f} \sim 20$. We also consider the overall width of the distribution, $W_{\rm d}$, defined to be the range in mass number which sees yield contributions above 1%. Typical values for the major actinides are around $W_{\rm d} \sim 40$. Here we examine the cold dynamical ejecta conditions of traj. 1 from Fig. 2 which first accesses fissioning nuclei which are symmetric, with low $S_{\rm f}$ values, and very wide distributions with $W_{\rm d} \sim 80$. Then, due to fission cycling, a few asymmetric yields along with mostly symmetric yields are accessed around 0.7 seconds followed by a re-emergence of primarily symmetric yield contributions after a bulk of fission cycled material makes its way back to the most

neutron-rich regions just before the decay back to stability begins to dominate the r process. After this time mostly asymmetric yields are accessed, but although the overall distribution width decreases, deposition still occurs over a range of ~ 60 mass numbers.

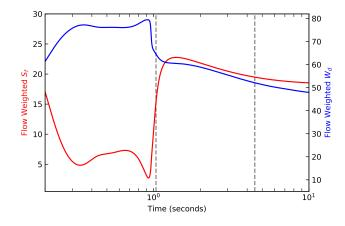


Figure 3. (Color online) Flow weighted fission yield metrics (normalized by the total flow at a given timestep) as a function of time for the symmetric factor $S_{\rm f} = |A_{max} - A_f/2|$ (red, left axis) and the overall yield distribution width (blue, right axis). The horizontal grey lines denote the late and early times considered in more detail in Figure 4.

We now consider where deposition occurs explicitly in order to demonstrate the mechanism by which FRLDM yields give robust contributions to lanthanide elements along with co-production of the light precious metals. In Figure 4 we consider the cold dynamical case at the early (1.035 seconds) and late (4.48 seconds) times denoted in Fig. 3. Here we take the fission flows of a given nucleus multiplied by the fission yield of the corresponding fissioning species to then sum the contributions to the possible products from all fissioning nuclei at a given time step. As can be seen in Fig. 4, at early times deposition is spread broadly across $A \sim 100-180$, with almost all of the deposition into the light precious metals to the left of the r-process path. With free neutrons still readily available at this early time, nuclei deposited here undergo neutron capture back to the path and the light precious metal region remains cleared out. In contrast, late-time deposition from mostly asymmetric yields introduces product nuclei which are found to the right of the *r*-process path. With free neutrons largely depleted, neutron-rich nuclei to the right of the path will primarily undergo β -decay, especially in cold conditions where photodissociation does not influence late-time dynamics, and thus these contributions remain in the light precious metal region. Therefore we find that it is the late-

time deposition of light precious metals and lanthanides which most influence the final abundances in these regions of the pattern so that universality can be achieved without the need for many fission cycles. This is further supported by Fig. 2 where hot versus cold dynamical ejecta conditions see similar ratios among the light precious metals and the lanthanide elements although such conditions have very different late-time dynamics and fission cycling behavior. Although in such hot dynamical ejecta conditions the second r-process peak remains populated throughout the calculation, the light precious metals are still built-up solely by late-time fission deposition which is achievable with a single fission cycle. The neutron-rich fission products to the right of the path in hot conditions are influenced by both photodissociation and β -decay, but nevertheless remain mostly in their late-time deposition location.

The importance of the late-time fission deposition which takes place during the decay back to stability was previously emphasized in Mumpower et al. (2018); Vassh et al. (2019). The exact influence of late-time fission depends strongly on the fission barriers. For instance the low barrier locations predicted by ETFSI and HFB-14 do not produce significant late-time contributions to the light precious metals from the asymmetric fission yields predicted by FRLDM as well as GEF2016 (as can be seen in Figure 15 of Vassh et al. (2019)), however note that HFB-14 barriers permit some deposition into the light precious metals with other yield models such as SPY Goriely (2015). We note that although the empirical yield model GEF2016 can also produce non-negligible contributions to the abundances of the light precious metals (Vassh et al. 2019), in this case fission deposition into this region is not as strong as is found with the FRLDM yields derived from macroscopic-microscopic theory.

We next comment on the potential for sites which host fission to produce a universal r process by comparing simulation results directly with observational data for metal-poor, r-process enhanced stars. For this we show nucleosynthesis results given the mass weighted average of thirty 1.2–1.4 M_{\odot} neutron star merger dynamical ejecta trajectories from Rosswog et al. (2013) in Figure 5, a subset of which were introduced in Fig. 2. Here we compare results using FRLDM yields to the case where deposition is concentrated near A \sim 132 when symmetric 50/50 splits are applied (these assume simple fission products having half the mass and atomic numbers of the fissioning species). Lanthanide abundances in the rare-earth region with FRLDM yields compare well with the observational data unlike the underproduction found with 50/50 splits. Additionally the FRLDM

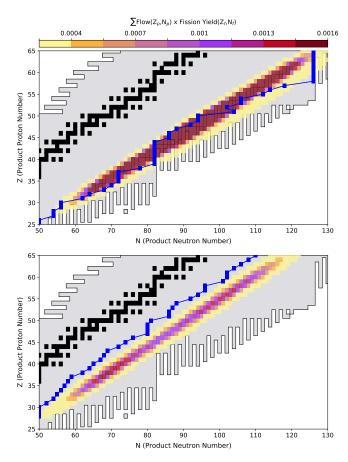


Figure 4. (Color online) Fission flow of a parent nucleus (Z_p, N_p) cross referenced with the fission yield of the fissioning species to explicitly show deposition at early (top) and late (bottom) times. The fission deposition is compared to the location of the *r*-process path (blue) defined to be the most abundant species at a given element number.

yield model sees over an order of magnitude more of an abundance of light precious metals than would be predicted assuming 50/50 splits. When comparing the elemental abundances of the light precious metals to the observational data, although ruthenium (Z = 44) and rhodium (Z = 45) are underproduced, we find elemental abundances for palladium (Z = 46) and silver (Z = 47)to be well reproduced by a yield model such as FRLDM which has deposition into this region at late times. It should be pointed out that with FRLDM yields depositing nuclei in a broad range across $A \sim 100-180$, the details of the r-process abundance pattern are more sensitive to local features around N = 82 such as shell effects or deformation which can permit a local region to be extra stable relative to its neighboring nuclei. Therefore since there are presently many nuclear physics unknowns near the N = 82 shell closure, a stronger shell closure than is predicted by FRDM2012 would produce a more

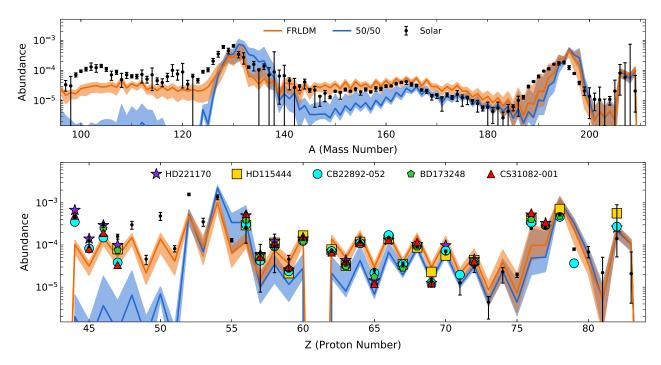


Figure 5. (Color online) The range (bands) and mass weighted average (lines) of the *r*-process abundances for the dynamical ejecta simulation conditions of Rosswog et al. (2013) given 50/50 symmetric splits (blue) as compared to FRLDM fission yields (orange). Solar abundances and uncertainties (Goriely 1999; Arnould et al. 2007) as well as abundances for the metal-poor, *r*-process rich stars considered in Sneden et al. (2008) are shown for comparison. Here the metal-poor star data is scaled by considering the ratio of their summed abundances between Z = 56 and Z = 78 to that found for solar data.

pronounced second peak. Additionally, similar to the mechanism by which rare-earth peak formation in the lanthanide region could be achieved (Surman et al. 1997; Mumpower et al. 2012, 2016b, 2017; Orford et al. 2018), should local masses or capture or decay rates have features which slow material down to the left of N = 82, the raw material deposited here with FRLDM yields could pile-up to further fill in the light precious metal peak elements such as ruthenium and rhodium.

3. TWO-COMPONENT MERGER MODEL: DYNAMICAL EJECTA AND ACCRETION DISK WINDS

Simulations of neutron star merger dynamical ejecta often find very neutron-rich conditions favorable for a fission cycling r process, although the exact amount of such ejected matter remains debatable. Some simulations show a broad range in dynamical ejecta conditions with very low Y_e ejecta only constituting a fraction of the total ejecta, while other simulations suggest such a low Y_e component to dominate dynamical ejecta (Radice et al. 2018; Bovard et al. 2017; Wanajo et al. 2014). In addition to dynamical ejecta, the winds from the accretion disk that later forms around the central remnant will also contribute to the mass ejection from merger events. Such accretion disk winds can contribute anywhere from a weak to strong r process depending on the conditions (Just et al. 2015; Perego et al. 2014). Although wide ranges on the ratio of wind ejecta to dynamical ejecta in such events have been predicted (Côté et al. 2018b), it remains likely that both components participate in the nucleosynthetic outcome.

In Sec. 2 we considered the case where dynamical ejecta has the very low Y_e conditions which are favorable for fission and found that late-time fission deposition can significantly contribute to the abundances of the light precious metals, specifically palladium and silver. Here we investigate whether the solar abundance pattern can accommodate the production of such nuclei via fission when it occurs alongside weak r-process contributions. We use an accretion disk wind for weak r-process abundances in order to consider a two component merger model where both dynamical and wind ejecta contribute, however we note that the lighter heavy element abundances in the solar pattern could also reflect contributions from a LEPP as well as more processed higher Y_e dynamical ejecta. For the accretion disk wind, we use 2092 viscously-driven wind tracers from the M3A8m3a2 simulation of Just et al. (2015) for which fission does not influence the final abundances.

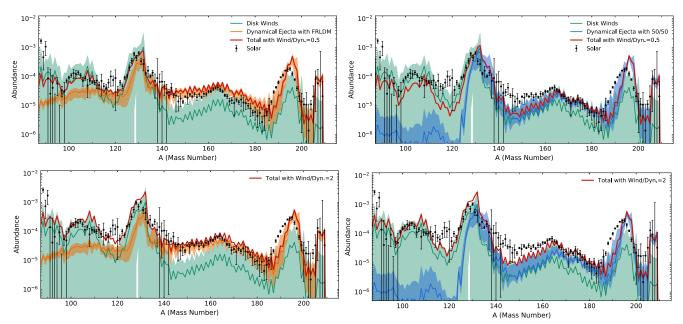


Figure 6. (Color online) The total nucleosynthetic abundances from a merger event given a dynamical ejecta (Rosswog et al. 2013) + accretion disk wind (Just et al. 2015) scenario when the mass ratio of wind to dynamical ejecta is taken to be 0.5 (top panels) as compared to 2 (bottom panels). Orange bands (left panels) show results when FRLDM fission yields are applied as compared to 50/50 symmetric splits as blue bands (right panels). The solar data scaling is the same between 50/50 and FRLDM comparisons but distinct scaling is applied between the cases of differing dynamical to wind ejecta ratios.

This wind case populates the light precious metals, such as silver, along with lanthanides, such as europium, via mass weighted combinations of simulation tracers which separately contribute to these regions via undergoing either a weak or main r process.

We compare results given FRLDM and 50/50 fission yields for such a two component merger model in Figure 6. When dynamical ejecta is taken to be twice as plentiful as wind ejecta, and FRLDM fission yields are considered, the abundances of light precious metals and heavier r-process nuclei are easily accommodated. In contrast, when 50/50 splits are instead considered along with a ratio dominated by dynamical ejecta, the light precious metal region is greatly underproduced. Results with precisely symmetric 50/50 fission splits therefore require more wind ejecta to explain the production of the light precious metals, demonstrated by the figure panel where the ratio of wind to dynamical ejecta is taken to be two. However, for this ejecta ratio results using the FRLDM yield model still well reproduce the full pattern and help to fill in the troughs of absent material on the left and right of the second r-process peak.

We find that a fission yield model such as FRLDM which predicts broad fission deposition around the second r-process peak permits a reproduction of the full r-process pattern even when contributions from fission products are accompanied by various amounts of weak r-process ejecta, as evidenced by the robustness of the pattern for the total ejecta in the presence of variable ratios of wind to dynamical ejecta shown in Fig. 6. By depositing into both the light precious metals and lanthanides, the FRLDM fission yield model decreases the sensitivity of merger event outcomes to the exact ratio of wind to dynamical ejecta. Late-time fission contributions in the light heavy element region therefore help to stabilize the abundances against potentially naturally occurring variations in merger ejecta conditions.

4. HINTS OF CO-PRODUCTION FROM LIGHT AND HEAVY *R*-PROCESS ELEMENTS IN R-I AND R-II STARS

Elemental ratios are often explored with the hope that a dependence on a particular nucleosynthetic process or site will emerge and shed light on the evolution of elements in the galaxy. For instance low-metallicity sprocess rich stars show much larger values for their barium to strontium, [Ba/Sr], ratio then very *r*-process rich stars (Sneden et al. 2008). Another widely explored ratio is that of europium over iron, [Eu/Fe], which has been used to consider the possible contributions mergers can make to galactic yields since observation suggests that iron production from supernova must drive this ratio down at later times (Côté et al. 2019). Additionally the downward trend in strontium over europium, [Sr/Eu], as a function of [Eu/Fe] observed in metal poor stars has been argued to suggest that light heavy element enrichment just after the first r-process peak can be high even when main *r*-process enrichment is low implying a more frequent event to be mostly responsible for the production of strontium (Montes et al. 2007a).

Here we consider elemental ratios for a lanthanide element just beyond the second peak, lanthanum (La, Z = 57), which is often considered representative of the robustness or universality argument (Sneden et al. 2008) as compared to elements found in the light precious metal peak of 100 < A < 111 produced mostly by isotopes of ruthenium (Ru), but also rhodium (Rh), palladium (Pd) and silver (Ag). Specifically here we focus on the heaviest of such elements, palladium and silver, in order to consider the implications when trends from the observational data for metal-poor stars are compared to nucleosynthetic predictions which find non-negligible contributions to the left of the second r-process peak from fission deposition. We therefore compare only to the observational trends in r-process enhanced stars in order to probe the cases which have synthesized main rprocess elements. Here we use the europium abundance, $\log \exp(Eu)$, as a proxy for the *r*-process enrichment of the star and adopt the europium criterion to classify r-I and r-II stars as well as the definition of metal-poor from Abohalima & Frebel (2018). Note that although we find fission deposition to be distributed past the light precious metal region and leading into the second peak and beyond, little to no observational data for lighter heavy elements beyond silver such as cadmium presently exist.

The [La/Eu] ratio shown in Figure 7 demonstrates the universality argument frequently discussed for elements with $Z \geq 56$. Here the flat trend shows that metal-poor, r-rich stars exhibit approximately the same ratio for lanthanum to europium regardless of the exact enrichment of the star, suggesting that the same type of event has polluted the environments in which these stars formed and that such an event produces a robust r-process pattern. In contrast, for Ru, the lightest of the light precious metals considered in Fig. 7, the scatter seen in the [Ru/Eu] ratio for r-I and r-II stars suggests multiple sources with contributions from a LEPP possible since Ru production occurs independently of Eu production.

When the heaviest elements in the light precious metal peak, Pd and Ag, are considered however a flat trend emerges for *r*-process enhanced stars similar to the behavior in for [La/Eu]. This suggests such elements and Eu could be correlated and therefore co-produced. To compare to predictions from our nucleosynthesis calculations, we first consider the sample of wind simulation tracers with masses between $(1-2) \times 10^{-5}$ solar masses (318 tracers total) which is the most commonly populated mass ejection range for this simulation. The [Pd/Eu] and [Ag/Eu] ratios predicted by the accretion disk wind tracers here show a large spread and an overall downward trend. Since the conditions associated with each simulation tracer could be produced in different mass weighted distributions given naturally occurring variations such as progenitor masses, timescale of formation of the remnant hypermassive neutron star or black hole, and black hole spin, astrophysical sites such as the accretion disk wind case studied here which rely on combinations of ejected mass to fill in the light precious metals could see significant variability in the production of Pd and Ag. Therefore considering such astrophysical events to be the source of Pd and Ag in r-I and r-II stars is in tension with the consistency seen in the observational data. Additionally, the mass weighted average of all wind simulation tracers lies well above the observational values demonstrating that such conditions frequently overproduce the light precious metals, such as Pd and Ag, relative to the lanthanides such as Eu.

In contrast to the accretion disk wind simulation results, the values for [Pd/Eu] and [Ag/Eu] we find with our dynamical ejecta calculations which see coproduction of such elements via fission deposition are remarkably consistent with observational ratios. We note that the consistency with the observational data also extends to comparisons with the solar ratios for [Pd/Eu] and [Ag/Eu] (as evidenced in Fig. 5). Here we show not only the ratio determined by a mass weighted average of ejecta but also the values given by the individual tracers to emphasize that the trend holds for the full range of conditions present in this low Y_e ejecta. Although the spread in Eu enrichment seen in metal-poor, r-rich stars is likely largely due to inhomogeneous mixing within the environment where these stars form (Ji et al. 2016), the simulation tracer distribution shown in Fig. 7 for dynamical ejecta mirrors the trend in the observational data providing another possible path to accommodate the spread observed in such stars since different merger events would likely see a variance in the astrophysical conditions.

Lastly we emphasize that the dynamical ejecta case considered here is simply an example of conditions with which the nucleosynthetic outcome strongly depends on fission while the accretion disk wind demonstrates a case in which fission does not influence final abundances. Although this is generally consistent with the current state of accretion disk wind and dynamical ejecta simulations, it still remains possible that cases in which wind ejecta outcomes are strongly influenced by fission exist in nature (recall the wind case with fission demonstrated in Fig. 2). Therefore our results are not meant to suggest that merger dynamical ejecta alone is the source for Pd and Ag in r-I and r-II stars. Rather, to accommodate the

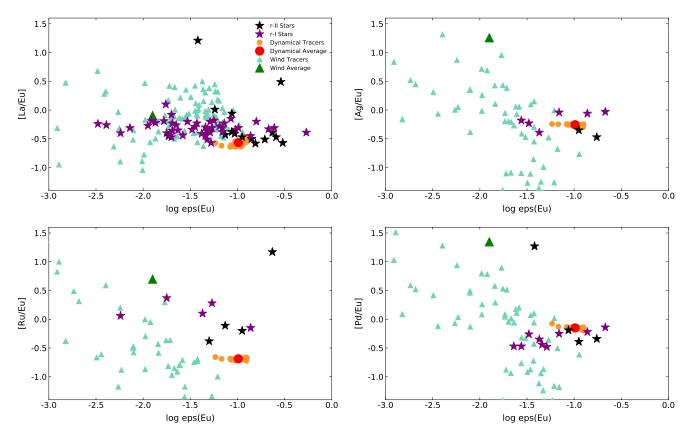


Figure 7. (Color online) The elemental ratio for the lanthanide element lanthanum over another lanthanide element europium (top left) as compared to elemental ratios for the light precious metals silver (top right), palladium (bottom right), and ruthenium (bottom left) over europium. Triangles show results from an accretion disk wind simulation mass weighted average (dark green) as well as a subset of individual tracers (light green). Circles show results from merger dynamical ejecta tracers (orange) as well as the mass weighted average (red). The observational data for metal-poor r-I (purple) and r-II (black) stars is taken from JINAbase (Abohalima & Frebel 2018). Here a uniform scaling is applied to the simulation tracers and the metal-poor star data reflects its observed enrichment.

co-production behavior suggested by r-I and r-II stars all that is needed is for Pd, Ag, and lanthanide abundances to be largely determined by late-time asymmetric fission yields instead of being entirely built-up by separate combinations of conditions which could naturally vary.

5. CONCLUSIONS

Fission cycling as an explanation for the so-called universality or robustness of abundance patterns seen in metal-poor stars as compared to our Sun remains an intriguing prospect. We have demonstrated that the FRLDM fission yields (Mumpower et al. 2019) deposit product nuclei in a wide range from the light precious metal region leading into the lanthanides from $100 \leq A \leq 175$ and $44 \leq Z \leq 71$. This wide range of deposition can help stabilize then pattern against fluctuations in the specifics of the astrophysical scenario, such as the exact ratio of wind to dynamical ejecta. Additionally, although the shape and height of the second *r*-process peak is indeed influenced by the exact conditions present in the ejecta, the abundances to the left and right of the second *r*-process peak, where observational data is suggestive of universality, are fairly consistent in all low Y_e , fission dependent dynamical ejecta scenarios, making a strong case for a possible connection between universality and fission.

We have demonstrated that the flat trends in the elemental ratios suggestive of co-production are not solely seen for elements with $Z \ge 56$ since observational data trends for palladium and silver from metal-poor, r-rich r-I and r-II stars show similar behavior. Therefore it is possible that the universality argument could be extendable down to the heaviest of the light precious metals, palladium and silver, so that such abundances can be explained in the case of r-process enhanced stars without invoking a LEPP, although a LEPP or other weak rprocess sources seem to be required for elements lighter than this, such as ruthenium and rhodium, since the stellar variances here are not consistent with universality. We have shown that late-time deposition of asym-

metric fission yields, such as is seen with the new wide fission yields of the FRLDM model, provides a way to explain the stability in Pd, Ag, and lanthanide elemental ratios from star to star due to significant abundance contributions to many isotopes around the second r-process peak. However, since the trends seen in the observational data are based on a small sample of stars, further observations of Pd and Ag are needed to gather statistics and confirm the suggested co-production behavior. Therefore, investigations such as those presented in this work will benefit greatly from observational efforts such as those being undertaken by the R-Process Alliance (RPA) (Sakari et al. 2018; Hansen et al. 2018) to locate and analyze larger samples of r-process enhanced stars. Additionally, if observations could push beyond silver leading into the second *r*-process peak, e.g. Roederer et al. (2012), co-production could be further tested and help to constrain yield models if indeed a fission cycling r-process site is the event responsible for the heavy element content of such metal-poor, r-rich stars.

Our findings demonstrate the value of theoretical efforts to understand the fission properties of neutron-rich nuclei. We note that the the most important nuclei influencing our astrophysical arguments were not those found to undergo fission furthest from stability past N = 184 since deposition from such nuclei re-equilibrates to the the *r*-process path at early times. Rather it is the late-time deposition from the fissioning nuclei along the route back to stability found to have asymmetric yields which build up the light precious metal region and could be responsible for the co-production signature seen in the ele-

mental ratios. Could the wide, asymmetric fission yields predicted for these nuclei by the FRLDM fission yield model be confirmed via experiment or further supported by other independent theoretical fission yield calculations, they would give further credence to the potential fission signatures discussed in this work.

N.V. would like to thank Hendrik Schatz, Erika Holmbeck, Jinmi Yoon, and Benoit Côté for useful discussions. The work of N.V., G.C.M., M.R.M., and R.S. was partly supported by the Fission In R-process Elements (FIRE) topical collaboration in nuclear theory, funded by the U.S. Department of Energy. Additional support was provided by the U.S. Department of Energy through contract numbers DE-FG02-02ER41216 (G.C.M), DE-FG02-95-ER40934 (R.S. and T.M.S.), and DE-SC0018232 (SciDAC TEAMS collaboration, R.S. and T.M.S). R.S. and G.C.M also acknowledge support by the National Science Foundation Hub (N3AS) Grant No. PHY-1630782. M.R.M. was supported by the US Department of Energy through the Los Alamos National Laboratory. Los Alamos National Laboratory is operated by Triad National Security, LLC, for the National Nuclear Security Administration of U.S. Department of Energy (Contract No. 89233218CNA000001). This work was partially enabled by the National Science Foundation under Grant No. PHY-1430152 (JINA Center for the Evolution of the Elements). This manuscript has been released via Los Alamos National Laboratory report number LA-UR-19-30652.

REFERENCES

- Abbott et al., B. P. 2017, PhRvL, 119, 161101. https: //link.aps.org/doi/10.1103/PhysRevLett.119.161101
- Abohalima, A., & Frebel, A. 2018, ApJS, 238, 36
- Arcones, A., & Montes, F. 2011, ApJ, 731, 5
- Arnould, M., Goriely, S., & Takahashi, K. 2007, Phys. Rep., 450, 97
- Audi, G., Kondev, F., Wang, M., Huang, W., & Naimi, S. 2017, Chin. Phys. C, 41, 030001.

http://stacks.iop.org/1674-1137/41/i=3/a=030001

- Beun, J., McLaughlin, G. C., Surman, R., & Hix, W. R. 2008, PhRvC, 77, 035804
- Bliss, J., Arcones, A., Montes, F., & Pereira, J. 2017, Journal of Physics G Nuclear Physics, 44, 054003
- Bovard, L., Martin, D., Guercilena, F., et al. 2017, PhRvD, 96, 124005
- Côté, B., Denissenkov, P., Herwig, F., et al. 2018a, ApJ, 854, 105

- Côté, B., Fryer, C. L., Belczynski, K., et al. 2018b, ApJ, 855, 99
- Côté, B., Eichler, M., Arcones, A., et al. 2019, ApJ, 875, 106
- Cowperthwaite et al., P. S. 2017, ApJL, 848, L17. http://stacks.iop.org/2041-8205/848/i=2/a=L17
- Denissenkov, P., Perdikakis, G., Herwig, F., et al. 2018, Journal of Physics G Nuclear Physics, 45, 055203
- Eichler, M., Arcones, A., Kelic, A., et al. 2015, ApJ, 808, 30
- Eichler, M., Arcones, A., Käppeli, R., et al. 2016, in Journal of Physics Conference Series, Vol. 665, Journal of Physics Conference Series, 012054
- Even, W., Korobkin, O., Fryer, C. L., et al. 2019, arXiv e-prints, arXiv:1904.13298
- Gaimard, J.-J., & Schmidt, K.-H. 1991, Nucl. Phys. A, 531, 709 . http://www.sciencedirect.com/science/article/pii/ 037594749190748U

- Goriely, S. 1999, A&A, 342, 881
- Goriely, S. 2015, Eur. Phys. J. A, 51, 22
- Goriely, S., Bauswein, A., & Janka, H.-T. 2011, ApJL, 738, L32
- Goriely, S., & Martínez Pinedo, G. 2015, Nucl. Phys. A, 944, 158
- Goriely, S., Sida, J.-L., Lemaître, J.-F., et al. 2013, PhRvL, 111, 242502
- Hansen, C. J., Primas, F., Hartman, H., et al. 2012, A&A, 545, A31
- Hansen, T. T., Holmbeck, E. M., Beers, T. C., et al. 2018, ApJ, 858, 92
- Ji, A. P., Frebel, A., Simon, J. D., & Chiti, A. 2016, ApJ, 830, 93
- Just, O., Bauswein, A., Pulpillo, R. A., Goriely, S., & Janka, H.-T. 2015, MNRAS, 448, 541
- Karpov, A. V., Zagrebaev, V. I., Martinez Palenzuela, Y., Felipe Ruiz, L., & Greiner, W. 2012, Int. J. Mod. Phys. E, 21, 1250013
- Kasen, D., Metzger, B., Barnes, J., Quataert, E., & Ramirez-Ruiz, E. 2017, Nature, 551, 80
- Kawano, T., Capote, R., Hilaire, S., & Chau Huu-Tai, P. 2016, PhRvC, 94, 014612
- Kawano, T., Möller, P., & Wilson, W. B. 2008, PhRvC, 78, 054601

Kawano, T., Mumpower, M. R., & Ullmann, J. L. 2017, in 14th International Symposium on Nuclei in the Cosmos (NIC2016), ed. S. Kubono, T. Kajino, S. Nishimura, T. Isobe, S. Nagataki, T. Shima, & Y. Takeda, 011003

Kelic, A., Valentina Ricciardi, M., & Schmidt, K.-H. 2009, arXiv e-prints, arXiv:0906.4193

- Kodama, T., & Takahashi, K. 1975, Nucl. Phys. A, 239, 489
- Korobkin, O., Rosswog, S., Arcones, A., & Winteler, C. 2012, Mon. Not. R. Astron. Soc., 426, 1940

Mendoza-Temis, J. d. J., Wu, M.-R., Langanke, K., et al. 2015, PhRvC, 92, 055805

Mendoza-Temis, J. J., Wu, M. R., Martínez-Pinedo, G., et al. 2016, in Journal of Physics Conference Series, Vol. 730, Journal of Physics Conference Series, 012018

Metzger, B. D., Martínez-Pinedo, G., Darbha, S., et al. 2010, MNRAS, 406, 2650

Miller, J. M., Ryan, B. R., Dolence, J. C., et al. 2019, PhRvD, 100, 023008

Möller, P., Mumpower, M. R., Kawano, T., & Myers, W. D. 2019, At. Data Nucl. Data Tables, 125, 1. http://www.sciencedirect.com/science/article/pii/ S0092640X18300263

Montes, F., Beers, T. C., Cowan, J., et al. 2007a, ApJ, 671, 1685

- Montes, F., Beers, T. C., Cowan, J., et al. 2007b, in American Institute of Physics Conference Series, Vol. 947, VII LATIN American Symposium on Nuclear Physics and Applications, ed. R. Alarcon, P. L. Cole, C. Djalali, & F. Umeres, 364–370
- Mumpower, M., Jaffke, P., Verriere, M., & Randrup, J. 2019, arXiv e-prints, arXiv:1911.06344
- Mumpower, M. R., Kawano, T., & Möller, P. 2016a, PhRvC, 94, 064317
- Mumpower, M. R., Kawano, T., Sprouse, T. M., et al. 2018, ApJ, 869, 14
- Mumpower, M. R., McLaughlin, G. C., & Surman, R. 2012, PhRvC, 85, 045801

Mumpower, M. R., McLaughlin, G. C., Surman, R., & Steiner, A. W. 2016b, ApJ, 833, 282

- —. 2017, Journal of Physics G Nuclear Physics, 44, 034003
- Mumpower, M. R., Surman, R., Fang, D.-L., et al. 2015, PhRvC, 92, 035807

Nishimura, N., Sawai, H., Takiwaki, T., Yamada, S., & Thielemann, F.-K. 2017, ApJL, 836, L21

- Orford, R., Vassh, N., Clark, J. A., et al. 2018, Physical Review Letters, 120, 262702
- Panov, I. V., Korneev, I. Y., & Thielemann, F.-K. 2008, Astron. Lett., 34, 189
- Perego, A., Rosswog, S., Cabezón, R. M., et al. 2014, Mon. Not. R. Astron. Soc., 443, 3134
- Radice, D., Perego, A., Hotokezaka, K., et al. 2018, ApJ, 869, 130
- Roberts, L. F., Kasen, D., Lee, W. H., & Ramirez-Ruiz, E. 2011, ApJL, 736, L21
- Roederer, I. U., Lawler, J. E., Cowan, J. J., et al. 2012, ApJL, 747, L8
- Rosswog, S., Piran, T., & Nakar, E. 2013, Mon. Not. R. Astron. Soc., 430, 2585
- Rosswog, S., Sollerman, J., Feindt, U., et al. 2018, A&A, 615, A132
- Sakari, C. M., Placco, V. M., Farrell, E. M., et al. 2018, ApJ, 868, 110
- Schmidt, K.-H., Jurado, B., Amouroux, C., & Schmitt, C. 2016, Nucl. Data Sheets, 131, 107
- Sneden, C., Cowan, J. J., & Gallino, R. 2008, ARA&A, 46, 241
- Surman, R., Engel, J., Bennett, J. R., & Meyer, B. S. 1997, PhRvL, 79, 1809
- Thielemann, F.-K., Dillmann, I., Farouqi, K., et al. 2010, in Journal of Physics Conference Series, Vol. 202, Journal of Physics Conference Series, 012006
- Thielemann, F.-K., Arcones, A., Käppeli, R., et al. 2011, Progress in Particle and Nuclear Physics, 66, 346

- Travaglio, C., Gallino, R., Arnone, E., et al. 2004, ApJ, 601, 864
- Vassh, N., Vogt, R., Surman, R., et al. 2019, Journal of Physics G Nuclear Physics, 46, 065202
- Villar, V. A., Guillochon, J., Berger, E., et al. 2017, ApJL, 851, L21
- Viola, Jr., V. E., & Seaborg, G. T. 1966, J. Inorg. Nucl. Chem., 28, 741

- Wahl, A. C. 2002, Systematics of Fission-Product Yields, Tech. rep., LANL Technical Report LA-13928
- Wanajo, S., Janka, H.-T., & Müller, B. 2011, ApJL, 726, L15
- Wanajo, S., Sekiguchi, Y., Nishimura, N., et al. 2014, ApJ, 789, L39
- Wang, M., Audi, G., Kondev, F. G., et al. 2017, Chin. Phys. C, 41, 030003
- Zagrebaev, V. I., Karpov, A. V., Mishustin, I. N., & Greiner, W. 2011, PhRvC, 84, 044617